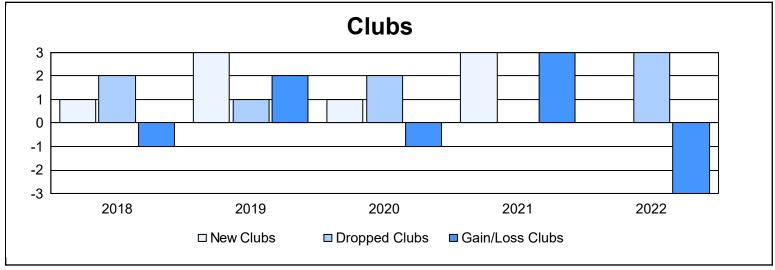
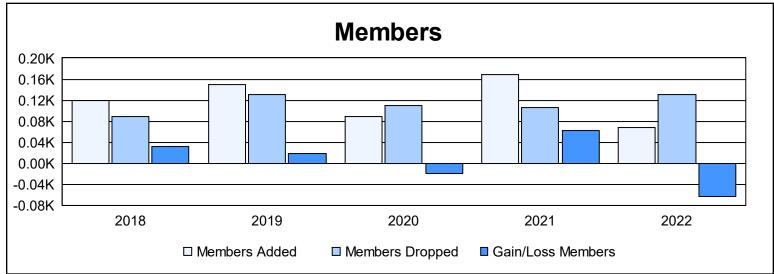
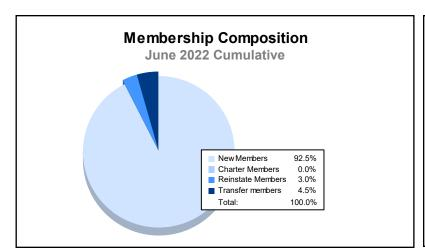
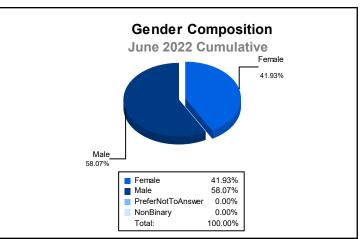
District 119 As of June 2022 Cumulative

Year	New Clubs	Dropped Clubs	Gain/ Loss Clubs	New Members	Charter Members	Reinstate Members	Transfer Members	Total Member Added	Total Members Dropped	Gain/ Loss Members
2017-2018	1	2	-1	92	25	3	0	120	88	32
2018-2019	3	1	2	66	73	9	1	149	131	18
2019-2020	1	2	-1	61	21	3	4	89	109	-20
2020-2021	3	0	3	88	63	0	17	168	106	62
2021-2022	0	3	-3	62	0	2	3	67	130	-63
Average	2	2	0	74	36	3	5	119	113	6









MBR0065 Page 2 of 2 8/10/2022 3:05:19PM